

How to put in a drawer

1. Extend the roller slightly out as shown below




2. Extend the left hand roller out as shown below



3. Connect the Triple slide rail and roller as shown below



4. Both hands should be holding the drawer balanced as shown below



5. Push the drawer in as shown below



6. Test by pulling out drawer as shown below

